



Investor Presentation

APRIL 2015



Cautionary Notes

This presentation includes certain "Forward-Looking Statements" as that term is used in applicable securities law. All statements included herein, other than statements of historical fact, including, without limitation, statements regarding potential mineralization and resources, exploration results, and future plans and objectives of Oceanic Iron Ore Corp. ("Oceanic", or the "Company"), are forward-looking statements that involve various risks and uncertainties. In certain cases, forward-looking statements can be identified by the use of words such as "plans", "expects" or "does not expect", "scheduled", "believes", or variations of such words and phrases or statements that certain actions, events or results "potentially", "may", "could", "would", "might" or "will" be taken, occur or be achieved. There can be no assurance that such statements will prove to be accurate, and actual results could differ materially from those expressed or implied by such statements. Forward-looking statements are based on certain assumptions that management believes are reasonable at the time they are made. In making the forward-looking statements in this presentation, the Company has applied several material assumptions, including, but not limited to, the assumption that: (1) there being no significant disruptions affecting operations, whether due to labour/supply disruptions, damage to equipment or otherwise; (2) permitting, development, expansion and power supply proceeding on a basis consistent with the Company's current expectations; (3) certain price assumptions for iron ore; (4) prices for availability of natural gas, fuel oil, electricity, parts and equipment and other key supplies remaining consistent with current levels; (5) the accuracy of current mineral resource estimates on the Company's property; and (6) labour and material costs increasing on a basis consistent with the Company's current expectations. Important factors that could cause actual results to differ materially from the Company's expectations are disclosed under the heading "Risks and Uncertainties" in the Company's MD&A filed November 26th, 2014 (a copy of which is publicly available on SEDAR at www.sedar.com under the Company's profile) and elsewhere in documents filed from time to time, including MD&A, with the TSX Venture Exchange and other regulatory authorities. Such factors include, among others, risks related to the ability of the Company to obtain necessary financing and adequate insurance; the economy generally; fluctuations in the currency markets; fluctuations in the spot and forward price of iron ore or certain other commodities (e.g., diesel fuel and electricity); changes in interest rates; disruption to the credit markets and delays in obtaining financing; the possibility of cost overruns or unanticipated expenses; employee relations. Accordingly, readers are advised not to place undue reliance on Forward-Looking Statements. Except as required under applicable securities legislation, the Company undertakes no obligation to publicly update or revise Forward-Looking Statements, whether as a result of new information, future events or otherwise.

Eddy Canova, P.Geo., OGQ (403), the Director of Exploration for the Company and a Qualified Person as defined by NI 43-101, has reviewed and is responsible for the technical information contained in this presentation.



Corporate Overview

Capitalization Summary (April 20, 2015)		
Shares in Issue	35,048,136	
Warrants (\$0.30 - \$10.00)	19,032,500	
Options (\$0.155 - \$0.20)	3,404,350	
Convertible Debenture (\$1.60)	1,875,000	
Restricted Share Units	1,481,835	
Fully Diluted	60,841,821	
Listings	FEO (TSX-V)	



Company Overview

- Iron ore development in the Labrador Trough (Québec)
- Led by a highly experienced management team that has managed, operated developed and/or sold over \$20 bn in assets
- 100% owned Ungava Bay projects Hopes Advance, Morgan Lake, Roberts Lake
- Largest single concession holder in Québec focusing on iron ore – 3,703 mining titles over 1,568 km²
- Currently advancing Hopes Advance project through Feasibility Study
- Important next catalyst is the identification of a strategic partner to develop Hopes Advance





HOPES ADVANCE PROJECT - A World Class Premium Product Iron Ore Project



- World Class Iron Ore Reserves
- Lowest Quartile Costs
- Best in Class Management
- Superior Quality Product
- Stands Up in All Price Cycles





Hopes Advance – The Premier High Quality, Low Cost Iron Ore Project in North America

Robust Pre- Feasibility Study* Economics	 Base case pre-tax NPV of \$5.6bn and unlevered IRR of 20.5% Life of mine operating cost \$30/tonne, potential to become one of the world's lowest operating cost iron ore producers 		
Compelling Infrastructure Advantage	 Located on the coast, no rail infrastructure – significant capex and opex savings Independence and self-reliance over development of power and port infrastructure and implementation of project schedule 		
Large Scale Deposit	 Scale – 1.36 bn Proven and Probable Reserves** Low mining costs with strip ratio of 0.5:1 in years 1 to 15 		
Straightforward Metallurgy	 High weight and iron recoveries with simple flowsheet Extensive bench scale and pilot plant testing suggest high quality product with 4.5% silica, very low other impurities and 66.5% iron grade 		
Strategic Partner Appeal	 LOI's in place with Québec government and Inuit Community Strategically continue to make sense for countries like China to invest directly in high quality iron ore projects in safe jurisdictions to reduce their reliance on the Big 3 Low costs and "no rail" infrastructure advantage combined with scale and a high quality product are unique and desirable qualities that have wide appeal amongst steel companies globally 		

^{*} See slide 7

^{**} See slide 12



Hopes Advance Pre-Feasibility Highlights (September 2012)

Variable	PFS Highlights
FOB Price	\$100/tonne
CAD:USD	\$1.00
LOM operating cost	\$30.18/tonne
Pre-tax NPV (8%)	\$5.6bn
Post-Tax NPV (8%)	\$3.2 bn
Pre-tax IRR (levered)	23.2%
Post-tax IRR (levered)	19.2%
Initial Capital Cost	\$2.85 bn
Expansion Capital Cost	\$1.61 bn
Strip Ratio Years 1 - 15	0.57
Strip Ratio LOM	1.17

- Phase 1 production of 10 million tpa to year 10
- Expansion to 20 million tpa production thereafter
- Expected mine life of 31 years
- Since 2012 higher CAD\$
 exchange rate and lower fuel
 prices offset a significant
 portion of the decline in iron
 prices and the project
 remains attractive



Significant Progress to Date

- Technical
 - Pilot plant testwork and flowsheet development
 - Pre-Feasibility Study in respect of Hopes Advance completed
 - Proven and probable mineral reserves* established
- Project Optimization
 - Product Value in Use Marketing Study
 - Product Optimization Study
 - Shipping Optimization Study
- Stakeholder Partnerships
 - LOI signed with Inuit community
 - LOI received from the Ministry of Finance and Economy of the Québec Government for Investment in Hopes Advance Project
- Strategic Partnering
 - Ongoing progress with potential strategic partners / offtakers

*See slide 12



Current Global Sources Are Creating Demand For Higher Quality Supply

- Quality of major supply sources has declined and the decline continues
- Japanese market has focused on high quality flat carbon and stainless steel products to meet consumer demand. All Japanese steel producers currently cite quality concerns with existing iron ore supply
- The problem gets amplified with retooling in China to transform some existing long steel capacity to flat steel to meet growing domestic consumer demands
- Increased Chinese export of automotive and white goods will create additional future demand
- The trajectory in respect of steel production supports higher premiums for flat steel products than have been observed during the past decade
- The corresponding decrease in iron ore quality supports markedly higher future premiums for iron ore products containing very low impurities. Canada is one of the best supply sources for high quality products
- Notwithstanding cyclical pricing issues related to volume oversupply declining quality represents a structural change in the global market



Asian Based Strategic Partner Experience

- Sustained direct investment by major steel producers in China into high quality foreign iron ore projects driven by:
 - Declining quality
 - High cost domestic production or absence thereof
 - Continued long term growth outlook across the steel sector, particularly for flat steel products
 - Increasing supply market share by "Big 3" producers
- Due diligence undertaken in respect of SOE investments increasingly detailed
- Japan presently contending with the effects of low quality iron ore supply
 - Only the best projects will make the cut (large scale reserves, high quality product, and low operating costs)
 - Canada viewed as an attractive geographic location and high quality source
- Iron ore price decline narrows the global investment options
 - Hopes Advance gaining recognition as the most viable development stage opportunity in Canada
 - Current market seen as an opportunity for investment with preferred acquisition valuations



Next Steps

Development Activity	Target Completion Date
Strategic Partnering & Financing	2015
Completion of Environmental Impact Study	2016
Negotiate impact benefits agreement with local stakeholders	2015 / 16
Feasibility Study	2016
Project Construction	2017 / 19
Production	2020 – 2051+



Hopes Advance Mineral Reserve

MINERAL RESERVES (25% Fe cut-off)

Category Tonnes		Total Fe (%)	Weight Recovery (%)
Proven Reserves	763,276,000	32.3%	37.4%
Probable Reserves	595,990,000	32.1%	37.1%
Proven and Probable Reserves	1,359,266,000	32.2%	37.3%

Disclosure:

- Open pit reserves are based on a 25% Fe cut off grade
- Reserves calculated based on industry standard pit optimization techniques guiding detailed pit designs
 including ramps and surface constraints. The mineral reserve is contained within the mineral resource.
 The effective date of the mineral reserve estimate is September 19, 2012
- Excludes inferred resources of approximately 72.7 million tonnes of 32.8% Fe. Mineral resources that are not mineral reserves do not have demonstrated economic viability.
- There are no known legal, political, environmental or other risks that could materially affect the potential development of the mineral reserve.



Hopes Advance Images



Castle Mountain



Camp



Zone 2



Drill Core

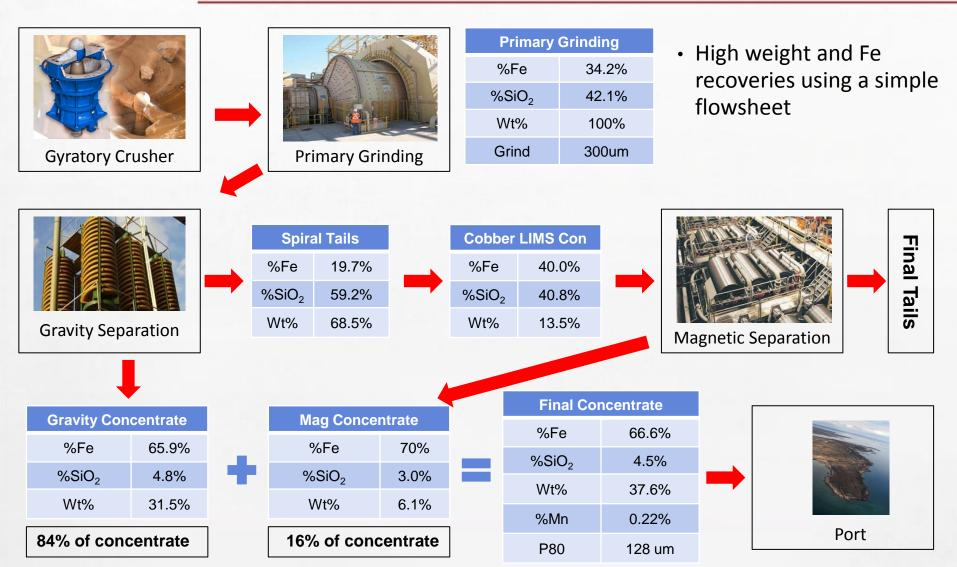


Hopes Advance Metallurgy

Bench – Scale Testwork April 2012	 600 samples across all deposits at Hopes Advance Demonstrated high weight recoveries with high percentage of iron recovery from gravity process Simple process flow sheet with high grade 66.5% concentrate Very low levels of deleterious materials, ≤4.5% Silica
Pilot Plant Testwork and Flowsheet Development September 2012	 Based on 10 tonne and 250 tonne composite samples from Hopes Advance Simple flowsheet
Attributes	 Minus 300 micron (minus 50 mesh) coarse grind liberates 87% of Fe units Remaining 13% upgraded through fine grind and magnetic separation Low processing cost, results from low grind and low power requirements



Hopes Advance Flowsheet – Simple Metallurgy





Excellent Product Chemistry

Major Elements (%)*

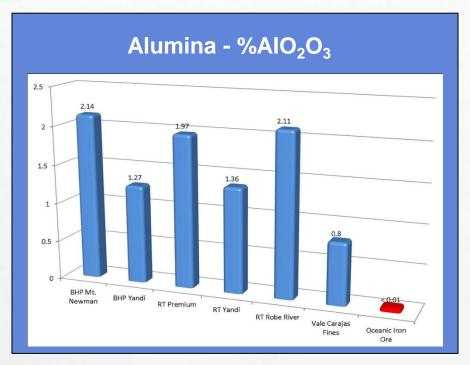
Fe	SiO ₂	Mg0	Ca0	Al ₂ 0 ₃	Na	К
66.6%	4.5%	0.1%	0.4%	<0.01%	<0.01%	<0.01%

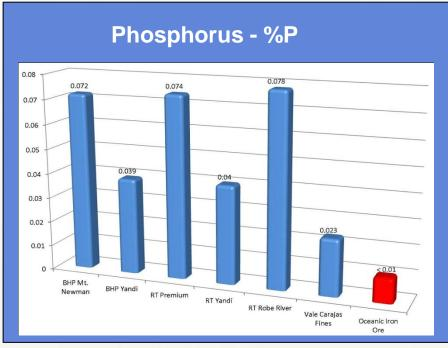
Mn	Ti	Cr	V	Р	S
0.22%	<0.01%	<0.01%	<0.01%	<0.01%	0.03%

- Combined concentrate includes 64% hematite and 30% magnetite
- Ratio of hematite to magnetite is 2.1:1



High Quality Product





Source: Alderon Iron Ore, Sept 2012

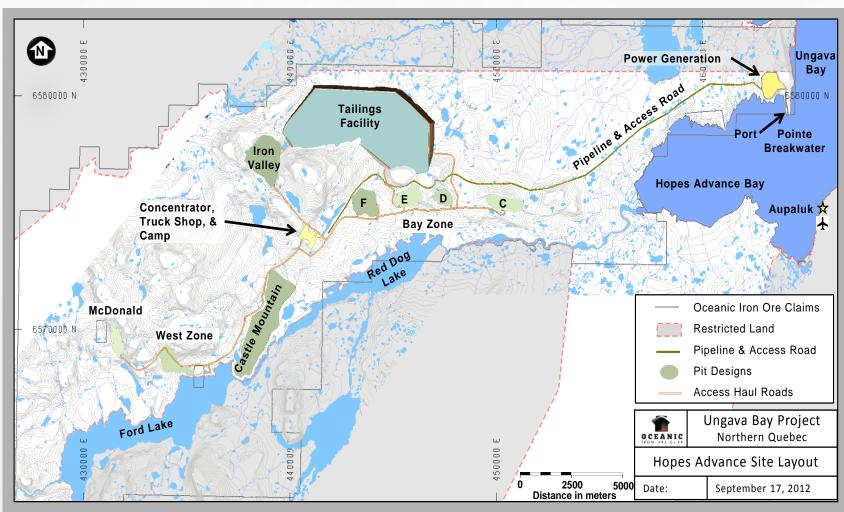
Source: Alderon Iron Ore, Sept 2012

- High quality product with amongst the lowest alumina and phos content
- Positive impact on blast furnace performance and overall operating and capital costs



Hopes Advance Site Layout


No rail requirement





Port & Shipping Logistics

- September 2013 results of Shipping Optimization Study led by AMEC
 - Includes input from shipping & transshipment companies as well as port authorities:
 - Fednav Limited
 - · Canada Steamship Lines
 - Europees Massagoed Overslagbedtijf
 - Shipping strategy is technically feasible
 - Direct shipments during ice free months
 - Transshipment during winter months
 - CFR Cash Costs under \$65/tonne (including shipping) to the port of Qingdao China
 - Decrease in bunker price since
 Optimization Study was completed
 results in approximately \$5/ tonne
 reduction in average annual shipping
 costs
 - Ports considered: Nuuk, Rotterdam & St. Pierre & Miquelon



Pointe Breakwater Port Site



Viable Year-Round Shipping Routes



- Hopes Advance Bay is located at the midpoint between Deception Bay to the NW and Voisey's Bay to the SE
- Proven shipping technology: Glencore Xstrata, Vale, and soon Canadian Royalties all shipping 12 months per year with two of three operations located further north than Hopes Advance

Thomas Paterson, Senior Vice President of Arctic Shipping Company Fednav:

"Our extensive experience operating in the Canadian Arctic allows us to conclude that shipping from the Hopes Advance project can be accomplished year round. Fednav looks forward to following up our budget estimate provided for this Study by submitting a competitive proposal for Oceanic's Hopes Advance project at a future date and would be pleased to participate in satisfying the project's long term shipping needs."



Social and Environmental Considerations

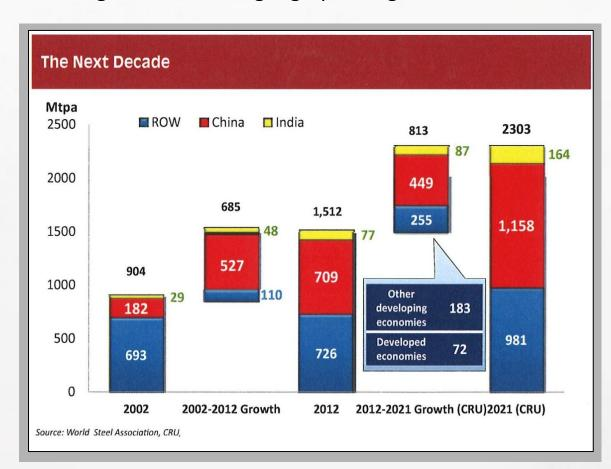
- A corporate philosophy and priority
 - Clear communication and buy-in required from employees, consultants and contractors
- Early stakeholder and government interaction
 - LOI agreed with Inuit community
- Focus on addressing the needs of local people while also respecting the culture and environment
- Set a standard against which future projects across the industry are measured





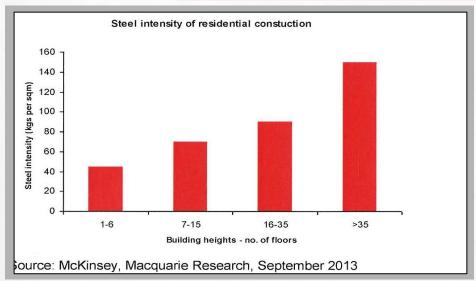
Global Steel Production to Increase 50% by 2021

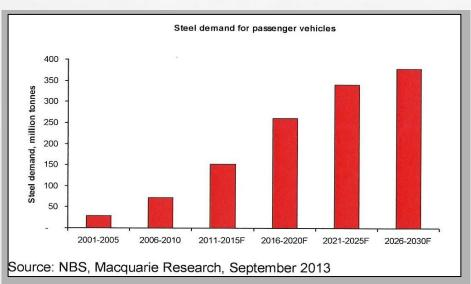
- China will lead, however India and growth in other geographic regions also contributors
- Growth in global construction sector projected at +70% by 2025
- Economic iron ore resources in China declining with 40% of China's capacity deemed uneconomic by 2018
- Room remains for low cost, high quality production to come on stream

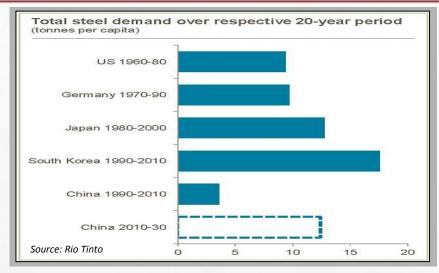




China Steel Demand Robust & Growing Over Medium - Long Term





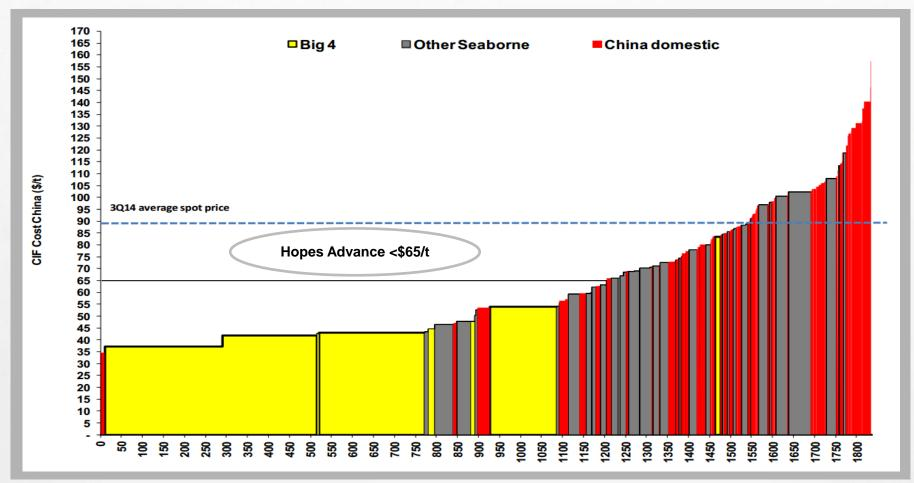


- Urbanization continues, albeit at a slower pace
- Steel intensity increases as buildings get higher
- China's cumulative steel consumption per capita remains well behind developed world
- This is despite substantial growth over the last decade
- Crude steel production in China expected to peak towards 2030
- New and replacement consumption will drive future growth focused in automotive, machinery and "white" products such as appliances, air conditioners, etc.



Supply Cost CIF China

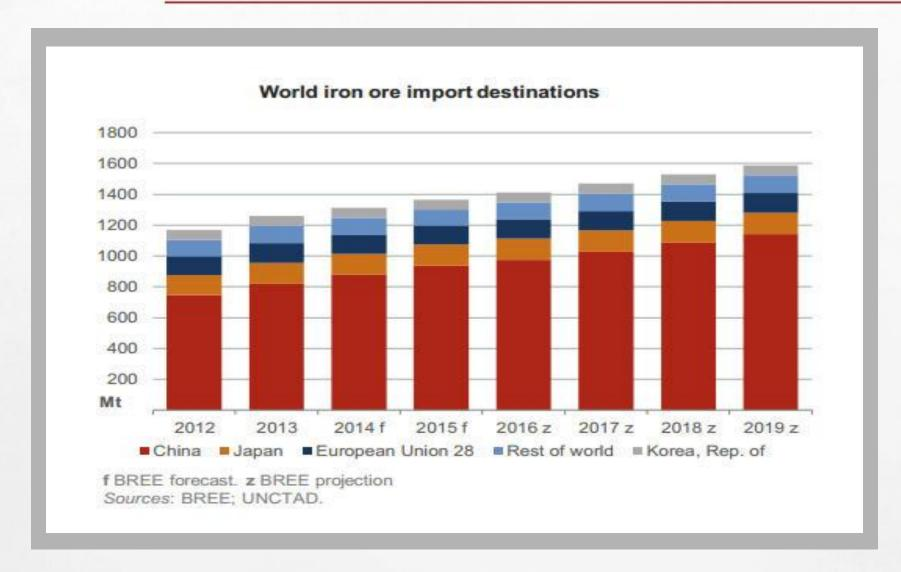
"The National Development and Reform Commission on February 3, 2014 said Chinese steelmakers should keep building up stakes in global iron-ore assets in the interests of China's strategic security and "speaking rights," or influence, in global trade. China's ore imports rose 10% last year to a record 819 million metric tons, according to customs data"



Source: Macquarie Research, Oct 2014

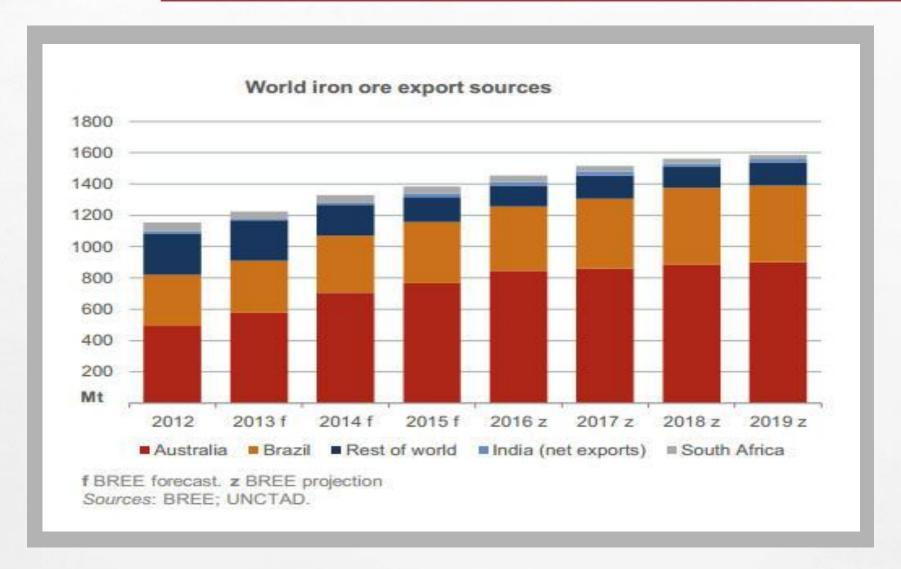


China's Increasing Importance as an Iron Ore Importer



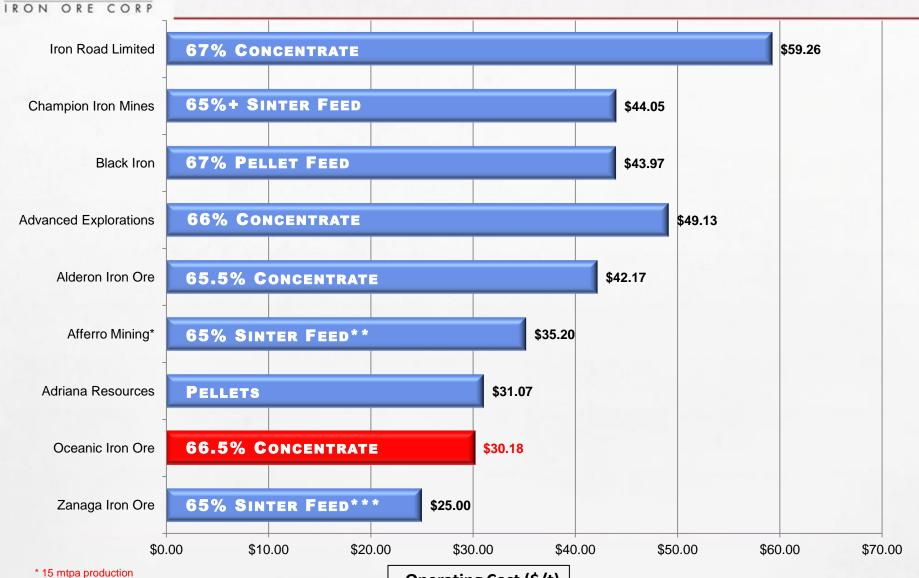


World Iron Ore Export Sources





Low Operating Cost Relative to Peers



^{**} Also expected to produce 61.5% DSO and 68% pellet feed

^{***} Also expected to produce 67% concentrate




Hopes Advance – The Premier Iron Ore Development Project

- Exceptional large scale resource in low risk jurisdiction
- Low cost producer: \$30/tonne life of mine
- High grade (66.5%) premium iron concentrate for seaborne market
- Low impurities = high quality source of supply
- Fast track development schedule independent of 3rd party infrastructure and government funding

"The cash costs estimates are low relative to Canadian peers and reflect the low 1.17:1 strip ratio at Hopes Advance, particularly in the earlier years (0.57:1 in years 1 to 15) and the proximity of the deposit and infrastructure to the targeted port site. Oceanic plans to utilize a 26km pipeline to slurry iron ore concentrate from the mill to the planned port site on Ungava Bay. The short distance to tidewater and no need for rail transportation have a significantly positive impact on operating costs compared to peers."

Daniel Greenspan, Macquarie Capital Markets Canada, July 2013





Board of Directors

Steven Dean, Executive Chairman and Director	 A Fellow of the Australian Institute of Mining and Metallurgy, a Member of the Canadian Institute of Mining, Metallurgy and Petroleum, and a Fellow of the Institute of Chartered Accountants of Australia. Extensive experience internationally in mining, most recently as President of Teck Cominco Limited (now Teck Resources Ltd.). Teck is a major diversified resource company and is the largest producer of metallurgical coal in North America and the No. 2 exporter of metallurgical coal in the world to the globe's steel manufacturers. A founding director of Normandy Poseidon Group, (which became Normandy Mining) Australia's largest gold producer until its sale to Newmont Mining in 2002, as well as founder of PacMin Mining which became a subsidiary of Teck Corporation in 1999. Also a co-founder and former chairman of Amerigo Resources Ltd.
Gregg Sedun, Founder and Director	 Director and/or founding shareholder in a number of successful companies including Diamond Fields Resources, Adastra Minerals Inc. and Peru Copper Inc. Currently President & CEO of venture capital company Global Vision Capital Corp., Formerly the Executive Chairman of Goldgroup Mining Inc. (TSX:GGA) and Chairman & Director of Uracan Resources (TSX.V:URC)
Gordon Keep, Director	 Extensive business experience in investment banking and creating public natural resource companies. Currently Executive Vice-President of Fiore Financial Corporation, a private boutique merchant banking firm Also serves as an officer and/or director for several natural resource companies
Hon. John Reynolds, P.C. Director	 Served as both an MLA in British Columbia from 1983 to 1991 and as a Member of Parliament in Ottawa, Ontario from 1972 to 1977 and then from 1997 to 2006 Currently a Member of the Queen's Privy Council for Canada and has been a Senior Strategic Advisor for the law firm McMillan (formerly Lang Michener LLP) since March 2006
Jean Martel, Director	 Currently a member of the Board of Directors of TMX Group Ltd. (TMX), the parent company of the Toronto Stock Exchange and TSX Venture Exchange Chairs the Regulatory Oversight Committee of TMX, the Rules and Policies Committees of TSX, TSXV, MX and Alpha, and the Independent Review Committee of the Québec Bar Investment Funds Past Assistant Deputy Minister of Finance for Québec and Deputy Minister responsible for the Financial Sector Since August 1999, Mr. Martel has been a partner at Lavery, a leading Québec full service law firm.



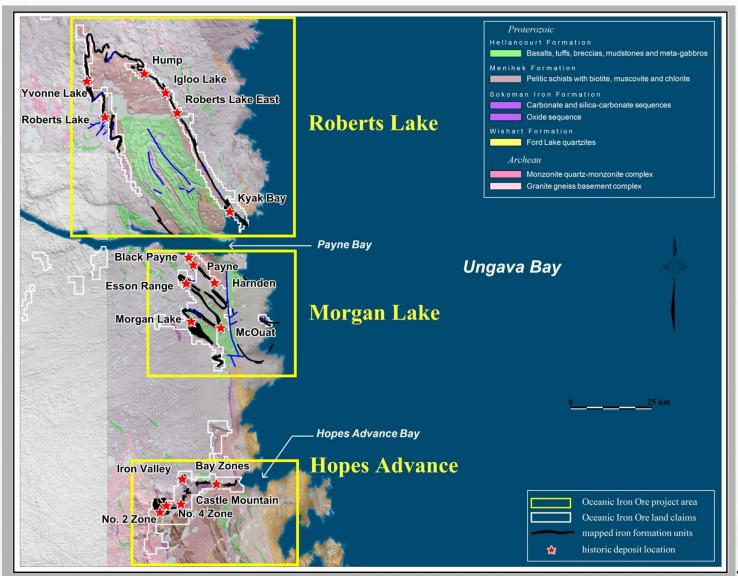
Management Team

Alan Gorman, President and CEO	 Over 30 years experience operating major mines and mining projects Extensive experience operating in northern and arctic environments Previously Executive VP Operations for Goldbrook Ventures and of Jien Canada Mining Ltd's Nunavik Nickel Project, as well as Operations Manager for Baffinland Iron Mines Corp
Chris Batalha, CFO and Corporate Secretary	 Chartered Accountant, Audit Manager at PWC, employed by PWC 5+ years Previously Corporate Controller Oceanic Iron Ore Corp between 2011 – 2014 Accounting, finance, corporate governance, M&A experience
Irfan Shariff, Corporate Advisor	 Former CFO and Corporate Secretary Oceanic Iron Ore Corp Consultant to a number of junior resource companies based in Vancouver, Canada 8 years as a corporate finance and mergers and acquisitions advisor at Citigroup in London, UK (2001-2008)
Rodney (Rod) Johnson Ph.D, VP Geometallurgy	 Served as chief geometallurgist and process mineralogist for Cliffs Natural Resources, Inc., chief geologist for Copper Range Company at the White Pine Mine, and senior exploration geologist and nickel commodity specialist for Western Mining Corporation Ph.D. in Geology from Michigan Technological University with specialty in the areas of metallic ore deposits, structural geology, low temperature aqueous geochemistry, and geohydrology
John Hall, VP Shipping and Marine Services	 35 years experience in industrial bulk transportation, specializing in ports, shipping and trans-shipment Past experience includes consulting on port & marine logistics for Baffinland Iron Mines, Severstal, Alderon Iron Ore, Dominion Terminal Services, Nucor Steel, Teck Corp., and Coeclerici Formerly involved in management with Canada Steamship Lines, Jebsens Group, and Skaarup including President & CEO of Jebsens Canada



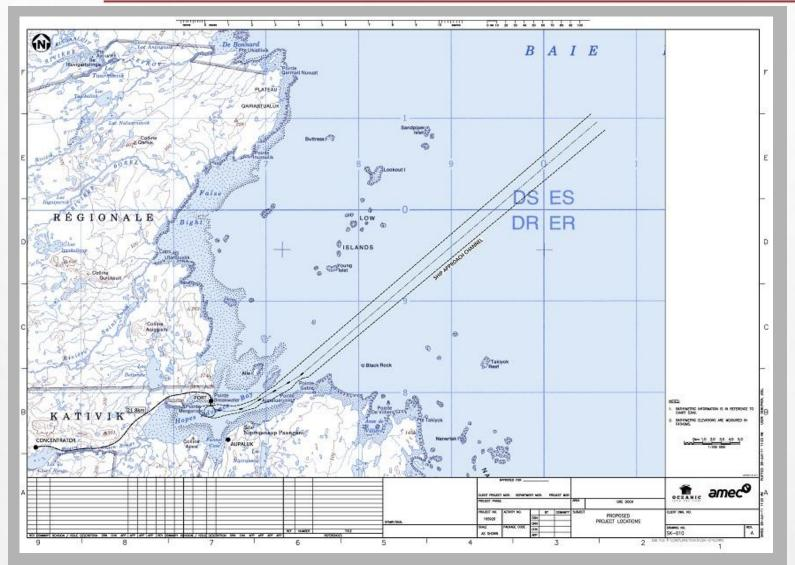
UNGAVA PROPERTY PROJECT AREAS

3,703 CLAIMS - 1,568 SQ.KM.





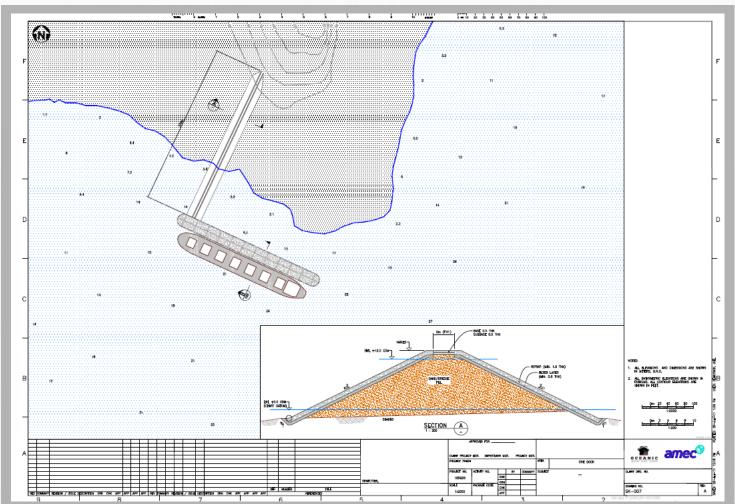
Conceptual Port Location





Conceptual Port Design

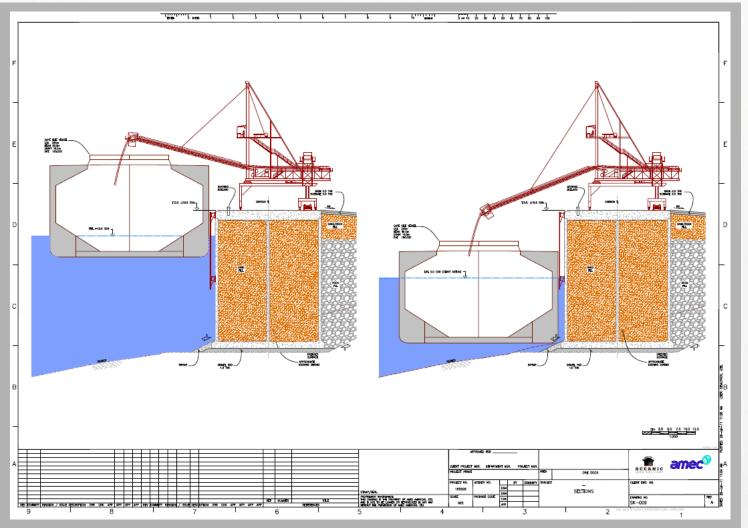
 Pointe Breakwater has natural attributes which make it an ideal potential location for a year round large tonnage vessel deepwater port





Conceptual Shiploader Design

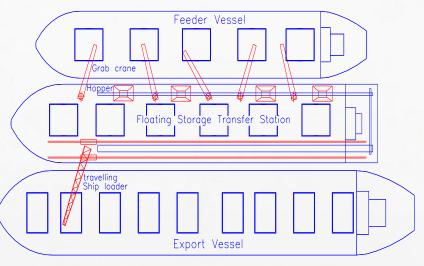
• Shiploader will be engineered and constructed to accommodate the tides in Ungava Bay





Trans-shipment







 Floating transfer station with deck mounted equipment to transfer cargo from ice class vessels to export vessel

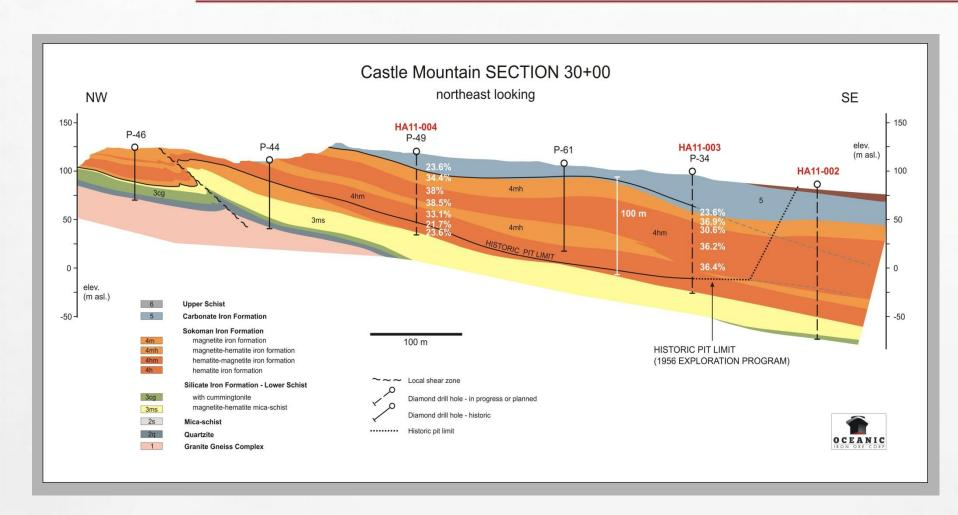


Ice Class Ship In Action





Section View of the Castle Mountain Grid





Previous Work

- Labrador Trough noted for iron potential in 1895 by GSC
- First claims staked in Hopes Advance area in 1951
- 1950-1970 active exploration including sampling, trenching, drilling, metallurgical testwork
- Ungava Iron Ores Company completed most of the exploration in Hopes Advance area (1951-1962) including 12,935 m in 185 holes in 8 deposits. Scoping and pre-feasibility studies were completed
- International Iron Ores Limited exploration of the Roberts Lake area (1952-1957)
 including 5,115 m in 97 holes in 6 deposits
- Oceanic Iron Ores Company was active in the Morgan Lake area (1955-1957) and work included 3,611 m in 45 holes in 2 deposits



Roberts Lake – Historical Resource*

Deposit	Crude Resource (million metric tonnes)	Head Iron (Sol. Fe)	Exploration Drillholes	Metres Drilled	Source	Date
Kayak Bay Zone (Zone 1)	111.7	35.3%	45	1,880	P.E. Cavanagh	1970
Payne River (Zone 2)	22.3	31.0%	26	2,535	P.E. Cavanagh	1970
Igloo Lake (Zone 3)	101.6	38.0%	11	248	P.E. Cavanagh	1970
Hump (Zone 4)	203.2	37.6%	15	452	P.E. Cavanagh	1970
Total Drill Indicated	438.8	36.8%	97	5,115		
Synclinal (Zone 5)	203.2	36.0%	0	0	P.E. Cavanagh	1970
Yvon Lake (Zone 6)	101.6	36.8%	0	0	P.E. Cavanagh	1970
Potential Zone 1	254.0	35.0%	0	0	P.E. Cavanagh	1970
Potential Zone 2	254.0	35.0%	0	0	P.E. Cavanagh	1970
Total Potential	812.8	35.5%	0	0		
Total Roberts Lake Area	1,251.6	35.9%	97	5,115		

*These are historical resource estimates that do not comply with the current Canadian Institute of Mining, Metallurgy and Petroleum Resources (CIM) Definition Standards on Mineral Resources and Mineral Reserves as required by National Instrument 43-101 (NI 43-101) Standards of Disclosure for Mineral Projects. These historical resource estimates were described as "drill indicated" and "potential" at the time of reporting which does not correspond to the categorization set forth in sections 1.2 and 1.3 of NI 43-101. Although these historical resource estimates are relevant to support the presence of large areas of iron mineralization, these estimates are speculative, are based on very limited exploration drilling and will require extensive new exploration and metallurgical efforts to validate. They should not be treated as current mineral resources or reserves or relied upon until confirmed by current exploration and a Qualified Person. A Qualified Person has not done sufficient work to upgrade or classify these historical resource estimates as current NI-43-101 compliant mineral resources. The Roberts Lake historic resource was reported in 1970 from drilling in the late 1950s, the Morgan Lake historic resource was reported in 1957 and 1964, and the Hopes Advance historic resource was reported in 1958. Further information in respect of these historic resources is outlined in a 43-101 technical report prepared by Micon entitled "Technical Report on the Ungava Iron Property – Ungava Bay Region, Quebec, Canada dated Oct. 29, 2010, available on SEDAR.

40



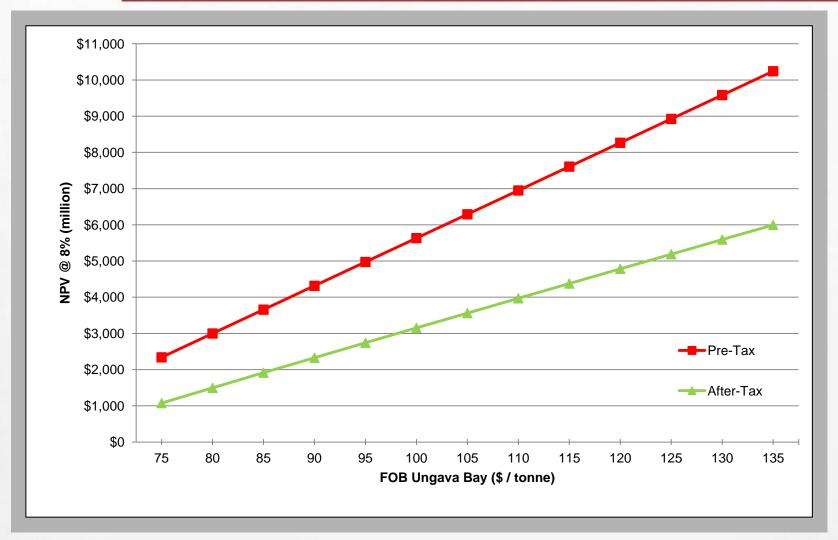
Morgan Lake – Historical Resource*

Deposit	Crude Resource (million metric tonnes)	Head Iron (Mag. Fe)	Exploration Drillholes	Metres Drilled	Source	Date
Payne Range	72.4	23.9%	29	1,427	G.A. Gross	1964
Morgan Lake	437.8	21.8%	16	2,184	A.T. Griffis	1957
Total Drill Indicated	510.2	22.1%	45	3,611		
Morgan Lake Potential	101.6	22.7%	0	0	A.T. Griffis	1,957
Total Morgan Lake Area	611.8	22.2%	45	3,611		

^{*}These are historical resource estimates that do not comply with the current Canadian Institute of Mining, Metallurgy and Petroleum Resources (CIM) Definition Standards on Mineral Resources and Mineral Reserves as required by National Instrument 43-101 (NI 43-101) Standards of Disclosure for Mineral Projects. These historical resource estimates were described as "drill indicated" and "potential" at the time of reporting which does not correspond to the categorization set forth in sections 1.2 and 1.3 of NI 43-101. Although these historical resource estimates are relevant to support the presence of large areas of iron mineralization, these estimates are speculative, are based on very limited exploration drilling and will require extensive new exploration and metallurgical efforts to validate. They should not be treated as current mineral resources or reserves or relied upon until confirmed by current exploration and a Qualified Person. A Qualified Person has not done sufficient work to upgrade or classify these historical resource estimates as current NI-43-101 compliant mineral resources. The Roberts Lake historic resource was reported in 1970 from drilling in the late 1950s, the Morgan Lake historic resource was reported in 1957 and 1964, and the Hopes Advance historic resource was reported in 1958. Further information in respect of these historic resources is outlined in a 43-101 technical report prepared by Micon entitled "Technical Report on the Ungava Iron Property – Ungava Bay Region, Quebec, Canada dated Oct. 29, 2010, available on SEDAR.



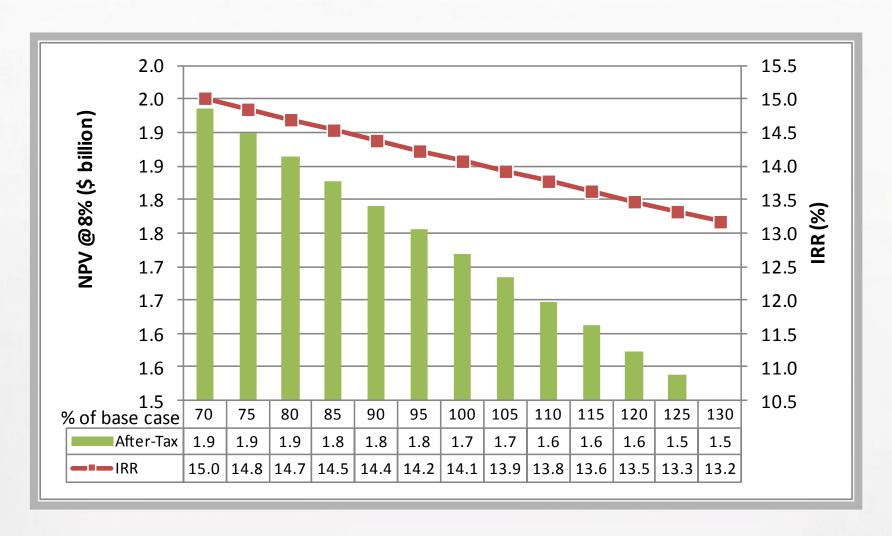
NPV Sensitivity to FOB Ungava Bay Iron Ore Price (Unlevered)*



^{*} Source: Oceanic Iron Ore Corp. – NI 43-101 Technical Report on a Prefeasibility Study Completed on the Hopes Advance Bay Iron Deposits Ungava Bay Region, Quebec, Canada NTS 24M/08, 24N/05 dated November 2, 2012



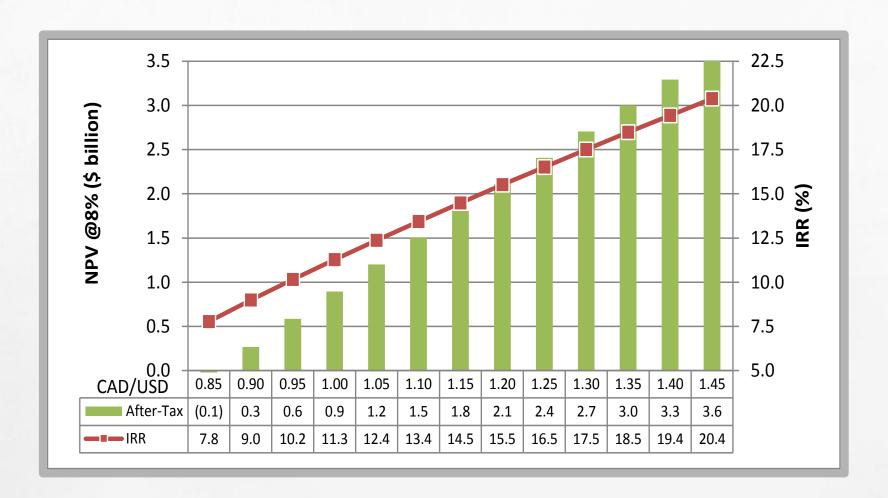
NPV Sensitivity to Fuel Pricing



^{*} Source: Oceanic Iron Ore Corp. – NI 43-101 Technical Report on a Prefeasibility Study Completed on the Hopes Advance Bay Iron Deposits Ungava Bay Region, Quebec, Canada NTS 24M/08, 24N05 dated November 2, 2012



NPV Sensitivity to CAD:USD Exchange Rate



^{*} Source: Oceanic Iron Ore Corp. – NI 43-101 Technical Report on a Prefeasibility Study Completed on the Hopes Advance Bay Iron Deposits Ungava Bay Region, Quebec, Canada NTS 24M/08, 24N05 dated November 2, 2012



Construction Capital Costs*

Capital Description	Initial Capex 2014 to 2016	Expansion Capex 2025/2026
	(\$000)	(\$000)
Mine Equipment	92,658	61,231
Mine Development	66,203	2,918
Crusher	29,674	30,355
Concentrator	481,514	492,643
Pipeline	56,740	83,787
Port Filtering and Drying	325,654	267,401
Port and Marine Infrastructure	288,000	84,000
Power	377,892	26,775
Site Infrastructure	81,591	25,675
Site Roads	33,583	-
Camp and Offices	29,575	7,175
Airstrip Upgrade	11,824	-
Fresh Water Supply	10,469	3,621
Sewage	4,554	1,574
Tailings and Hazardous Waste Disposal	23,577	30,122
Communications	2,305	-
Mobile Equipment	9,983	-
Indirect Costs	499,962	249,378
Contingency and Closure Bond	427,899	241,135
Total Construction Capital	\$2,853,657	\$1,607,790

^{*} Source: Oceanic Iron Ore Corp. – NI 43-101 Technical Report on a Prefeasibility Study Completed on the Hopes Advance Bay Iron Deposits Ungava Bay Region, Quebec, Canada NTS 24M/08, 24N05 dated November 2, 2012



Total FOB Operating Costs (Excluding Royalty)*

Category	Years 2017 - 2024 (10 MM T/YR & Self Generated Power)	Years 2025 - 2026 (10 MM T/Y & Hydroelectric Power)	Years 2027 - 2047 (Post Expansion - 20 MM T/YR)	Life of Mine Average
Mining (\$/tonne all material)	\$1.57	\$1.59	\$1.23	\$1.27
Mining (\$/tonne product)	\$5.46	\$6.30	\$7.78	\$7.37
Concentrator (\$/tonne product)	\$20.87	\$18.35	\$17.45	\$18.02
Port (\$/tonne product)	\$2.13	\$2.13	\$1.45	\$1.58
Site Services (\$/tonne product)	\$3.33	\$2.77	\$2.04	\$2.27
G&A (Site only) (\$/tonne product)	\$1.38	\$1.38	\$0.85	\$0.95
Total Operating Cost / tonne product (excluding royalty)	\$33.17	\$30.93	\$29.57	\$30.18

^{*} Source: Oceanic Iron Ore Corp. – NI 43-101 Technical Report on a Prefeasibility Study Completed on the Hopes Advance Bay Iron Deposits Ungava Bay Region, Quebec, Canada NTS 24M/08, 24N05 dated November 2, 2012



Concentrator Operating Costs

LOM Concentrator Operating Costs (Thousand \$)

Period	2017 – 2024	2025 – 2026	2027 – 2047	LOM Total
Production Rate	10 M t/y	10 M t/y	20 M t/y	-
Power	Self-Generated	Hydroelectric	Hydroelectric	-
Operating Cost				
Manpower	\$126,113	\$32,285	\$424,882	\$583,280
Electric Power	\$977,857	\$184,539	\$3,641,264	\$4,803,661
Consumables,etc	\$103,948	\$26,611	\$543,593	\$674,152
Grinding Media, Reagents	\$222,816	\$57,041	\$1,165,205	\$1,445,062
Dryer – Bunker C	\$173,080	\$59,078	\$1,206,816	\$1,438,974
Dryer – Diesel	\$6,188	\$2,112	\$43,143	\$51,442
Materials handling – fuel	\$621	\$159	\$2,634	\$3,415
Materials handling – other	\$20,074	\$5,139	\$103,243	\$128,457
Total	\$1,630,698	\$366,964	\$7,130,780	\$9,128,443
Unit cost (\$/t concentrate)	\$20.87	\$18.35	\$17.45	\$18.02



TSX:V - FEO